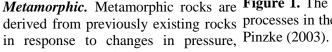
CHEM.3040 - FORENSIC SCIENCE II ROCK IDENTIFICATION

I. Introduction

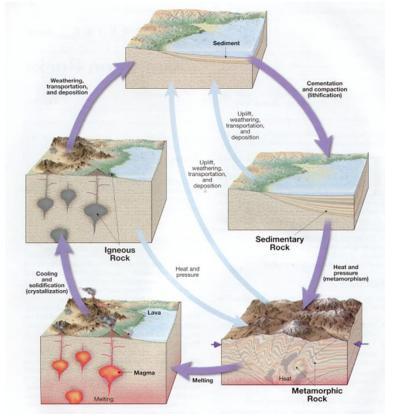
There are three basic types of rocks sedimentary, igneous. and metamorphic:

Igneous. Igneous rocks have solidified from molten matter (magma) and are composed of individual, interlocking crystals. If solidification occurred very rapidly the rock may be glassy, contain glass shards, or be filled with holes (vesicles) that are formed when gas escapes from the magma.

Sedimentary. Sedimentary rocks are composed of particles derived from pre-existing rocks, or materials precipitated from solution, or organic matter. In the field sedimentary rocks show distinct layering which may not be apparent in small hand specimens. Sedimentary rocks are composed of individual grains cemented together. almost Fossils are exclusively restricted to sedimentary rocks.



temperature and fluid content. These



Metamorphic. Metamorphic rocks are Figure 1. The rock cycle illustrates the role of various geologic derived from previously existing rocks processes in the formation of rocks. From Tarbuck. Lutgens, and

process change the mineral composition and/or texture of the pre-existing rock. In general, metamorphic rocks have a banded or foliated appearance (foliated - appear to be composed of thin layers pressed together). If the rock is composed of one mineral it may have a blocky appearance and be composed of large crystals that are densely intergrown.

The formation of the various groups of rocks can be illustrated using the rock cycle (Fig. 1). The cycle starts with the formation of igneous rocks by the solidification of molten silicate melts (magmas). Note that these melts can form in the crust of the earth or deeper in the earth (mantle). The magmas ascend to higher levels where they either solidify below the surface forming plutonic rocks or reach the surface forming volcanic rocks. Weathering and erosion of the igneous rocks (note that metamorphic and sedimentary rocks are also eroded if they're at the surface) produces sediments that are transported by wind and water. These sediments are converted to sedimentary rocks by compaction and cementation (lithification). Increases in temperature and pressure change the texture and/or mineralogy of the rocks producing metamorphic rocks. In certain cases metamorphic rocks can melt to produce magmas, but in most cases regional uplift and erosion results in the metamorphic rocks being once again converted to sediment.

The earth is a very dynamic body and rock material is continually recycled. Plate tectonics is the description of this dynamic process. New material rising from deep in the mantle of the earth is added to the crust of the earth along mid-ocean ridge systems and crust is returned to the mantle at subduction zones. Where this subduction process occurs we find volcanoes such as along the margins of the Pacific Ocean. The continents are passive members of the large plates that make up the surface of the earth. Where continents collide, such as the present day collision between the Indian subcontinent and Asia large mountain ranges are formed. It is these dynamic processes that are responsible for the formation of igneous, sedimentary, and metamorphic rocks. In areas of crustal thickening, such as the Himalayas, rocks from deep in the earth are brought to the surface by erosion. Thus we can see rocks at the surface that were formed deep in the earth. Consider this the next time you are in New Hampshire where we have rocks now exposed at the surface which were once 15 to 20 km (9 to 12 miles) below earth's surface. These are metamorphic rocks that formed when present-day North America and Europe collided during an earlier plate tectonic cycle. Because of plate tectonics and other geologic processes the types of rocks that we find at the earth's surface vary from place to place.

All rocks are classified on the basis of their mineral content (or other components if minerals are not present) and texture. The system of classification and the textural terminology are different, however, for the three groups (igneous, metamorphic, sedimentary) of rocks. It is therefore important to determine the rock group before attempting to classify a rock.

II. Igneous rocks

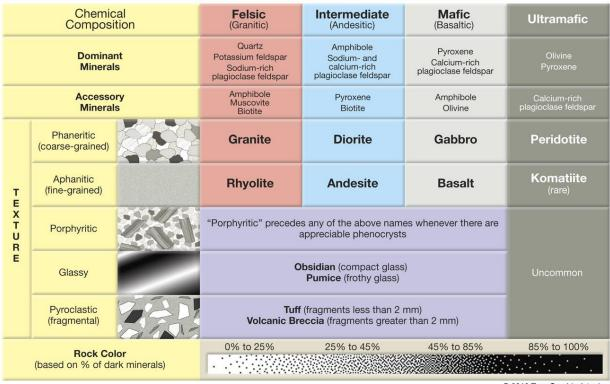
Igneous rocks are classified on the basis of their texture and mineral composition (Fig. 2).

Textural terms:

- 1. Pegmatitic grains greater than 1.2 cm in diameter.
- 2. Phaneritic grains *can be seen* with the unaided eye.
- 3. Aphanitic grains cannot be seen with the unaided eye (i.e. you need a hand lens or microscope).
- 4. Porphyritic two distinct grain sizes.
- 5. Glassy rock looks like a glass. No crystalline structure. Example obsidian.
- 6. Scoriaceous many holes (vesicles) found in the rock. Frothy appearance. Examples pumice (usually light colored), scoria (usually red or black in color).
- 7. Fragmental rock composed of angular fragments. Example igneous breccia

Identification of common minerals in igneous rocks:

- 1. Quartz smokey appearance, vitreous luster, hardness of 7, no cleavage.
- 2. Orthoclase feldspar light in color, two right angle cleavages, hardness of 6.
- 3. Plagioclase feldspar light to dark in color, two right angle cleavages, hardness of 6.
- 4. Muscovite cleavage results in flakes, light in color.
- 5. Biotite cleavage results in flakes, dark in color.
- 6. Hornblende dark green in color, splintry, elongate, 60° 120° cleavage angle.
- 7. Augite black in color, hard, poor cleavage, 90° 90° cleavage.
- 8. Olivine green in color, granular appearance.



© 2010 Tasa Graphic Arts, Inc.

Figure 2. Igneous rock identification key. Color, with associated mineral composition, is shown along the top axis. Each rock in a column has the color and composition indicated at the top of the column. Texture is shown along the left side of the key. Each rock in a row has the texture indicated for that row. To determine the name of a rock, find the intersection between the appropriate column (color and mineral composition) and the appropriate row (texture) and read the name at the place of intersection. From Tarbuck, Lutgens, and Pinzke (2003).

III. Sedimentary rocks

Sedimentary rocks can be broadly divided into two groups:

- Detrital formed from the accumulation of mineral and rock fragments. Breccia - large angular fragments Conglomerate - large rounded fragments, pebbles Sandstone - composed of sand sized particles Siltstone - composed of silt sized particles Shale - composed of mud sized particles, has fissility, a dull thud when struck
- 2. **Chemical** rocks produced from organic remains or minerals formed by organisms and the precipitation of crystalline material from solution

A simplified classification scheme for the sedimentary rocks in given in Figure 3.

C	lastic Se	dimentary Rock	Chemical Sedimentary Rocks				
Texture (grain size)		Sediment Name	Rock Name	Composition	Texture (grain size)	Rock Name	
Coarse	900	Gravel (rounded fragments)	Conglomerate		Fine to coarse	Crystalline Limestone	
(over 2 mm)	233	Gravel (angular fragments)	Breccia		crystalline	Travertine	
Medium (1/16 to 2 mm)		Sand	Sandstone	Calcite, CaCO ₃	Visible shells and shell fragments loosely cemented	Coquina	BL ii om
Fine (1/16 to		Mud	Siltstone		Various size shells and shell fragments cemented with calcite cement	Fossiliferous Limestone	hes mt cn
1/256 mm) Very fine					Microscopic shells and clay	Chalk	le
(less than 1/256 mm)		Mud	Shale	Quartz, SiO ₂	Very fine crystalline	Chert (light colored) Flint (dark colored)	
Clas	sific	ation of	Gypsum CaSO ₄ •2H ₂ O	Fine to coarse crystalline	Rock Gypsum		
Se	dime	entary Ro	Halite, NaCl	Fine to coarse crystalline	Rock Salt		
				Altered plant fragments	Fine-grained organic matter	Bituminous Coal	

Figure 3. Sedimentary rocks are divided into two groups, detrital and chemical, depending upon the type of material that composes them. Detrital rocks are further subdivided by the size of their grains, while the subdivision of the chemical rocks is determined by composition. From Tarbuck, Lutgens, and Pinzke (2003).

V. Metamorphic rocks

Metamorphic rocks are divided into two groups based on the presence or absence of foliation. Foliation varies from very fine to coarse foliation (mica flakes clearly visible) to gneissic textures in which the minerals are segregated into layers (Fig. 4). Foliated metamorphic rocks are indicative of *regional metamorphism* - rocks over a broad area have been subjected to elevated pressures and temperatures. The length of time the rocks are subjected to these elevated pressures and temperatures determines the grain size of the rock, i.e. gneisses represent a longer period of time at high pressures and temperatures. Nonfoliated metamorphic rocks typically are the result of high temperature, but low pressure, metamorphism. These types of rocks often form in the contact zone between and igneous intrusion and the surrounding country rock. This type of metamorphism is referred to as *contact metamorphism*.

A simplified classification scheme for the metamorphic rocks is given in Figure 4.

Rock Name		Texture		Grain Size	Comments	Parent Rock	
Slate	l n c	M e t	F		Very fine	Excellent rock cleavage, smooth dull surfaces	Shale, mudstone, or siltstone
Phyllite	r e a	a m o	0 		Fine	Breaks along wavey surfaces, glossy sheen	Slate
Schist	s i g	r phi	a t d		Medium to Coarse	Micas dominate, scaly foliation	Phyllite
Gneiss		s m	ŭ		Medium to Coarse	Compositional banding due to segregation of minerals	Schist, granite, or volcanic rocks
Marb	Marble		Non		Medium to coarse	Interlocking calcite or dolomite grains	Limestone, dolostone
Quartzite		0		Medium to coarse	Fused quartz grains, massive, very hard	Quartz sandstone	
Anthracite		a t d		Fine	Shiny black organic rock that may exhibit conchoidal fracture	Bituminous coal	

Copyright © 2006 Pearson Prentice Hall, Inc.

Figure 4. Metamorphic rocks are divided into two textural groups, foliated and nonfoliated. Foliated rocks are further subdivided based on the size of the mineral grains. From Tarbuck, Lutgens, and Pinzke (2003)

NAME_____

CHEM.3040 - FORENSIC SCIENCE II CLASSIFICATION OF UNKNOWN ROCK SPECIMENS

Separate your unknowns into igneous, sedimentary and metamorphic groups. The instructor will check your groupings. Identify the rocks within each group using texture and mineralogy. Enter the rock name and its characteristics on the data sheet.

Rock Group	Rock Name	Texture	Components

DATA TABLE FOR ROCK IDENTIFICATION EXERCISE